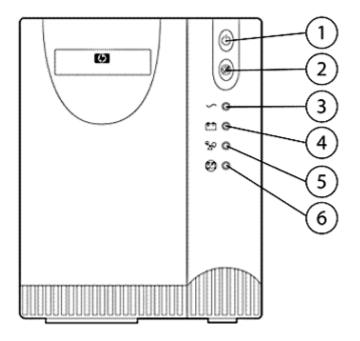
#### Overview

HP Tower Uninterruptible Power Systems (UPS) provide advanced power protection and secure your computer equipment and your critical data against damage due to inconsistent and fluctuating power. Designed for small/medium businesses, HP UPSs lower your power protection cost by allowing you to safeguard all of your equipment. Key benefits include increased power rating, an intuitive front panel display, Enhanced Battery Management (EBM), prioritized shut-down, hot-swappable battery, Network Transient Protection, and a serial and USB ports for data exchange with the host computer

HP Power Manager software (free with all HP UPSs) provides the flexibility to monitor power conditions and control the HP UPS locally or remotely, enables you to broadcast alarms, perform orderly shutdowns in the event of power failures, and allows you to schedule power-on and power-off to the UPS and attached equipment.

With HP Care Pack Services, have the security of knowing that your HP UPS will be covered at the same service level and coverage period as your HP server. HP UPSs are backed by a 3-year limited warranty and our exclusive 30-day Battery Pre-Failure Warranty.



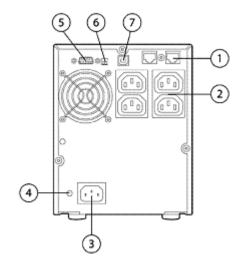
Tower UPS (front view)

- 1. On/Off
- 4. On Battery

- 2. Alarm Ack
- 5. Overload

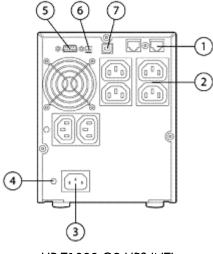
- 3. AC On
- 6. Service

#### Overview



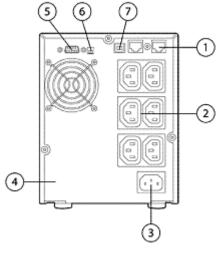
#### HP T750 G2 UPS INTL

- 1. Network Transient Protector
- 2. (4) IEC C-13 Output Power
- 2. Receptacles
- 3. IEC 320 C-14 Input Power Receptacle 3.
- 4. Site wiring fault indicator
- 5. Serial Port
- 6. Voltage Configuration
- 7. USB Port



#### HP T1000 G3 UPS INTL

- 1. Network Transient Protector
- 2. (4) IEC C-13 Output Power
- Receptacles
- 3. IEC 320 C-14 Input Power Receptacle 3.
- 4. Site wiring fault indicator
- 5. Serial Port
- 6. Voltage Configuration
- 7. USB Port



#### HP T1500 G3 UPS INTL

- 1. Network Transient Protector
- (6) IEC C-13 Output Power
- Receptacles
- 3. IEC 320 C-14 Input Power Receptacle
- 4. Site wiring fault indicator
- 5. Serial Port
- 6. Voltage Configuration
- 7. USB Port

#### Models

HP T750 G2 UPS Models

HP T750 G2 UPS, NA HP T750 G2 UPS, INTL

HP T1000 G3 UPS Models

HP T1000 G3 UPS, NA

HP T1000 G3 UPS, INTL

HP T1500 G3 UPS Models

HP T1500 G3 UPS, NA

HP T1500 G3 UPS, INTL

AF446A

AF448A

AF447A

AF449A

AF450A

AF451A



### Product Highlights

#### Kit Contents

- HP UPS T750 G2, T1000 G3, or T1500 G3
- Read This First Card
- Power Manager Software CD. Software can also be downloaded at: www.hp.com/products/powermanager
- Power Products Documentation CD
- 6' (1.83 Meters) UPS to computer serial interface cable
- 6' (1.83 Meters) UPS to computer USB interface cable

NOTE: The International model includes 2 IEC power cords in addition to the above.

#### **Key Features**

- Manageability through USB and Serial ports
- Ease of configuration via enhanced front panel display.
- Long-term battery reliability with Enhanced Battery Management.
- Intelligent manageability with bundled Power Manager software.
- Hot-Swappable battery.
- **Network Transient Protector**
- Backed by a three-year warranty, with the first year including parts and labor. HP Battery Pre-Failure Warranty and a \$250,000 load protection guarantee.

NOTE: Certain restrictions and exclusions apply. Consult the HP Computer Support Center for details.

#### Easy Configuration via Intuitive Front Panel Display

Please see the line art drawing previously shown to identify the front panel with noted button functionality.

## **Enhanced Battery** Management

Investment Protection with HP UPSs incorporate Enhanced Battery Management; an exclusive, patented technology that doubles battery service life, optimizes battery recharge time, and provides advance notice of pending battery failure. With Enhanced Battery Management, you have a lower overall cost of ownership and receive the best in the industry protection for your critical equipment.

#### Intelligent Manageability

HP UPSs ship with HP Power Manager management software, which enables you to monitor and control HP UPSs locally or remotely. This software is a versatile, fully configurable, alert response tool that gives system administrators a full overview of the network's conditions. It enables you to monitor system status and power conditions, configure shut down timing, customize alert messages, and perform UPS diagnostic checks quickly and easily.

## Hot-Swappable Battery

Ease of Maintenance with HP UPSs are designed with hot-swappable battery packs. With simple access through the front panel. Users can safely install a new battery without ever powering down connected computer equipment.

### **Network Transient** Protector

Advanced Protection with HP UPSs come standard with Network Transient Protection that guards your network communication equipment from surges. Low voltage models can also protect modems, fax machines, or other telecommunications equipment.



#### Product Highlights

#### Compatibility

Compatible with all HP ProLiant computer systems and servers ranging from individual workstations to distributed enterprise and other HP equipment (in tower form factor) based on the equipment load to be protected.

#### Tailored for ProLiant / Integrity / StorageWorks

With HP Qualified Options you can focus on growing your business when you optimize your infrastructure with HP options designed for servers and storage. HP Qualified Options strengthen the foundation of your data center with high caliber products that are easy to maintain and tailored for ProLiant, Integrity and StorageWorks giving you confidence in your whole infrastructure.

#### **HP Quality**

Chose an HP UPS, an HP qualified option, and have confidence that HP hardware qualification is the toughest in the industry. Extensive evaluation, testing, product improvement, and an unsurpassed warranty guarantee the highest level of system protection, electrical performance, product quality and compatibility. All products are RoHS compliant.

#### Warranty

When you need it, use outstanding HP support services for your whole data center environment. With HP Care Pack Services, have the security of knowing that your HP UPS will be covered at the same service level and coverage period as your HP server. HP UPSs are backed by a 3-year limited warranty, with the first year including parts and labor. Also, standard on all HP UPS units is our exclusive 30-day Battery Pre-Failure Warranty, which ensures that when customers receive notification from HP Power Manager Software that the battery may fail, the battery is replaced free of charge under the warranty. This warranty is offered worldwide.

NOTE: \$250,000 Computer/Load Protection Guarantee is also provided (applicable in North America only).



Service and Support, Care Pack and Warranty Information

#### **HP Care Pack Installation**

Care Pack services provide a range of life cycle support options that let you choose the service levels that meet your business requirements, from basic to mission-critical.

A full range of HP Care Pack hardware and software services are available including:

- Installation and start up
- Education courses
- Extended onsite hardware coverage hours from same business day 13 hours, 5 day to 24 hours, 7 days call window with options including 4 hour response or 6-hour Call To Repair
- Comprehensive range of software technical support for Microsoft, Linux, ProLiant Essentials and VMware-based IT solutions helping to deliver high level of application availability. Response times range from 30 mins for critical problems to 2 hours.
- System Management, Performance Services and Mission Critical Support Solution.

NOTE: For more information on HP Care Pack services, contact any of our worldwide sales offices, resellers or visit our worldwide website at: http://www.hp.com/hps/carepack

NOTE: For more complete information on HP Services offerings, customers and resellers, please visit is at: http://www.hp.com/hps

NOTE: Additional information regarding worldwide limited warranty and technical support is available at:

http://h18004.www1.hp.com/products/servers/platforms/warranty/index.html

NOTE: For additional information on Server Services, Rack and Power Options, please visit:

http://h20219.www2.hp.com/services/cache/111072-0-0-225-121.html

NOTE: The information contained herein is subject to change without notice and is provided "as is" without warranty of any kind.

**NOTE**: The warranties for HP products and services are set forth in the express limited warranty statements accompanying such products and services.

HP Care Pack Information For additional HP Care Pack (hardware & software) information, as well as orderable part numbers, please refer to the following URL: http://h18005.www1.hp.com/services/carepaq/index.html



Related Options

Service & Support (Care Pack) Hardware Installation (Electronic)

U4690E



#### Technical Specifications

### **UPS T750 G2 Specifications**

T750 G2, NA Unit Dimensions (WxDxH) 5.9 x 13.1 x 7.6 inch (150 x 333 x 193 mm) AF446A

Shipping Dimensions 12.2 x 9.9 x 17.4 inch (310 x 257 x 442 mm)

Unit Weight 28.1 lbs (12.7kg) Shipping Weight 30.9 lbs (14 kg) Operating Voltage 100V, 110V, 120V

Settings NOTE: Part Number AF446A is user selectable for 100V, 110V, or 120V via

dip switch setting on the back of the unit.

Power Out (VA/Watts) NA: 750VA/500W

Input Connection Attached 6 foot power cord with

NEMA 5-15P

**Output Connection** (4) NEMA 5-15R

Load Segments

NOTE: Locate which Operating Systems are supported at: www.hp.com/products/powermanager.

T750 G2, INTL 220V, 230V, 240V Operating Voltage

AF447A NOTE: Part Number AF447A is user selectable for 220V, 230V, or 240V via Settings

dip switch setting on the back of the unit.

Power Out (VA/Watts) 750VA/500W Input Connection IEC- 60320 C13 **Output Connection** (4) IEC 320 C14

Load Segments

NOTE: Locate which Operating Systems are supported at: www.hp.com/products/powermanager.

### **UPS T1000 G3 Specifications**

T1000 G3, NA Unit Dimensions (WxDxH) 5.9 x 13.1x 7.6 inch (150 x 333 x 193 mm) AF448A

12.2 x 9.9 x 17.4 inch (310 x 257 x 442 mm) Shipping Dimensions

**Unit Weight** 28.1 lbs (12.7kg) 30.9 lbs (14 kg) Shipping Weight 100V, 110V, 120V Operating Voltage

NOTE: Part Number AF448A is user selectable for 100V, 110V, or 120V via Settings

dip switch setting on the back of the unit.

Power Out (VA/Watts) NA: 1000VA/670W

Input Connection Attached 6 foot power cord with

NEMA 5-15P

Output Connection (6) NEMA 5-15R

Load Segments

NOTE: Locate which Operating Systems are supported at: www.hp.com/products/powermanager.

T1000 G2, INTL 220V, 230V, 240V Operating Voltage

AF449A Settings NOTE: Part Number AF449A is user selectable for 220V, 230V, or 240V via

dip switch setting on the back of the unit.

1000VA/670W Power Out (VA/Watts) Input Connection IEC 320 C13



#### Technical Specifications

**Output Connection** (6) IEC 320 C14

Load Segments

NOTE: Locate which Operating Systems are supported at: www.hp.com/products/powermanager.

#### **UPS T1500 G3 Specifications**

T1500 G3, NA Unit Dimensions (WxDxH) 5.9 x 15.4 x 7.6 inch (150 x 390 x 193 mm) AF450A

12.2 x 9.9 x 17.4 inch (310 x 257 x 518 mm) Shipping Dimensions

**Unit Weight** 37.4 lbs (17.0 kg) 40.5 lbs (18 kg) Shipping Weight 100V, 110V, 120V Operating Voltage

Settings NOTE: Part Number AF450A is user selectable for 100V, 110V, or 120V via

dip switch setting on the back of the unit.

NA: 1400VA/950W Power Out (VA/Watts)

Input Connection Attached 6 foot power cord with

NEMA 5-15P

**Output Connection** (6) NEMA 5-15R

Load Segments

NOTE: Locate which Operating Systems are supported at: www.hp.com/products/powermanager.

T1500 G3, INTL

Operating Voltage 220V, 230V, 240V AF451A

Settings NOTE: Part Number AF451A is user selectable for 220V, 230V, or 240V via

dip switch setting on the back of the unit.

Power Out (VA/Watts) 1400VA/950W IEC 320 C13 Input Connection **Output Connection** (6) IEC 320 C14

Load Segments 1

NOTE: Locate which Operating Systems are supported at: www.hp.com/products/powermanager.

### HP UPS T750 G2, T1000 G3, and T1500 G3, Models Specifications

100V-120V and 208V-230V models **Electrical Input** Voltage Range

> Frequency See Model Specifications for nominal and user selectable voltage settings

Connections 50/60 Hz

Online Efficiency See Model Selection Matrix

95%

Surge Suppression High Energy 6500A peak

**Electrical Output** Online Regulation -10% to +6% of nominal voltage

> On battery Regulation  $\pm 5\%$  of nominal voltage

Voltage Wave Form Sine wave

Connections See Model Specifications **Output Protection** Re-settable circuit protectors

Maintenance-free, sealed, valve-regulated lead acid (VRLA) **Battery** Type

> <3 hours to 90% usable capacity; <24 hours for complete recharge Recharge Time



#### Technical Specifications

Battery String Voltage T750 G2: 24V (2x12V)

T1000 G3: 24V (2X12V) T1500: 36V (3X12V)

Battery Ampere Hour (ah) T750 G2: 7.2ah

T1000 G3: 9ah T1500 G3: 9ah

Communications Serial Ports Standard communication port (ships with 6' Serial communication cable)

USB Port Standard communication port (ships with 6' USB communication cable)

LED Indicators

• Power On/Off button

Alarm Acknowledgement - Turns off the alarm buzzer.Power LED

O Green- AC is present

Battery LED

O Amber- The unit is running off of the battery.

Overload LED

Red - Output is overloaded.

Service LED
 O Red- Faulty battery or battery failed test.

Audible Alarm- The unit detects an operational fault or changes in the

battery mode. 32° to 104° F (0° to 40° C)

-5° to 131° F (-15° to 55° C)

Environmental and Safety/EMC

Operating Temperature

Transit and Storage

Temperature

dity 5% to 95% (non-condensing)

Relative Humidity (Operating)

(Operating)

Operating Altitude Up to 4921 feet (1500 Meters) above sea level

Audible Noise Less than 45 dBA max

Safety Markings UL, GS, S Mark, NOM, EK, GOST, TISI

EMC Markings CE, FCC, ICES, C-Tick, VCCI

Surge Suppression Conforms to IEC 61000-4-5, Level 3EEE 587B and ANSI C62.41

Emissions FCC CFR 47, Part 15 Class B, CISPR 22, EN55022

Immunity EN55024, EN62040-2

Technical Specifications

### Estimated Backup Times Chart (In Minutes)

T750 G2			
Load, percent	Load, Watts	Estimated battery runtime at 100% battery charge	
50%	250	15 minutes	
100%	500	5 minutes	

T1000 G3				
Load, percent	Load, Watts	Estimated battery runtime at 100% battery charge		
50%	335	15 minutes		
100%	670	5 minutes		

T1500 G3			
Load, percent	Load, Watts	Estimated battery runtime at 100% battery charge	
50%	475	15 minutes	
100%	950	5 minutes	

NOTE: Backup times are estimated for typical applications. Actual performance will depend on load and battery conditions.

Environment-friendly Products and Approach End-of-life Management and Recycling

Hewlett-Packard offers end-of-life HP product return, trade-in, and recycling programs in many geographic areas. For trade-in information, please go to: http://www.hp.com/go/green. To recycle your product, please go to: http://www.hp.com/go/green or contact your nearest HP sales office. Products returned to HP will be recycled, recovered or disposed of in a responsible manner.

The EU WEEE directive (2002/95/EC) requires manufacturers to provide treatment information for each product type for use by treatment facilities. This information (product disassembly instructions) is posted on the Hewlett Packard web site at: http://www.hp.com/go/green. These instructions may be used by recyclers and other WEEE treatment facilities as well as HP OEM customers who integrate and re-sell HP equipment.

© Copyright 2009 Hewlett-Packard Development Company, L.P. The information contained herein is subject to change without notice.

Microsoft and Windows NT are US registered trademarks of Microsoft Corporation. Intel is a US registered trademark of Intel Corporation. Unix is a registered trademark of The Open Group.

The only warranties for HP products and services are set forth in the express warranty statements accompanying such products and services. Nothing herein should be construed as constituting an additional warranty. HP shall not be liable for technical or editorial errors or omissions contained herein.

